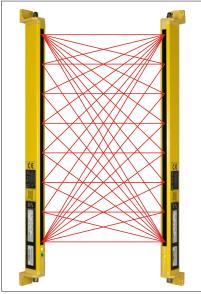
# LC3 - P018

Safety Light Curtain TYPE 3 - SIL 2 SILCL 2 PL d Safety Light Curtain TYPE 4\* - SIL 3\* SILCL 3 PL e



Resolution	18 mm - finger
Protected	Height 108÷1260 mm
Range	HP ÷ 16 meters
<b>O I I</b>	
Output	2 switches - ON/OFF
Discotions	
Directives	2006/42/EC - 2014/30/EC - 2014/35/EC
Standarde	CEI-EN 61496-1:2014 - CEI-EN 61496-2:2014
Stanualus	CEI-EIN 01490-1:2014 - CEI-EIN 01490-2:2014
Certificate	N.0068/ETI - MAC/029-2015

CE

Light curtain Type 3 (\*) self resetting with

- EDM function = External Device Monitoring

- TEST INPUT

- SRS = manual start restart after an intervention and switch on the device by choosing the option SRS

The light curtain is supplied in series with a connector output M12 and with orientable support brackets (SMO)

(\*) Upgrading to TYPE 4 through a control unit BOX 2/4 which implements the following functions : Led Diagnostic for failures signalling

- Outputs 2 switches 5A/250V (safety relays)

EDM (External Device Monitoring)

### **PROTECTED AREAS HEIGHT**

*C0.* 

Product Code Protected Height mm Total Height mm Total Height mm Response time Number of H / SMO HP H / SEA controlled rays ms LC3 - P018 108 233 183 16 4x4 LC3 - P018 219 144 269 18 5x5 LC3 - P018 180 20 305 255 6x6 LC3 - P018 216 341 291 22 7x7 LC3 - P018 252 377 327 24 8x8 288 LC3 - P018 363 26 413 9x9 LC3 - P018 324 449 399 28 10x10 LC3 - P018 360 485 435 30 11x11 LC3 - P018 471 396 521 32 12x12 LC3 - P018 432 557 507 34 13x13 LC3 - P018 468 593 543 36 14x14 LC3 - P018 504 629 579 38 15x15 LC3 - P018 540 665 615 40 16x16 LC3 - P018 576 701 651 42 17x17 LC3 - P018 612 737 687 44 18x18 LC3 - P018 648 723 773 46 19x19 LC3 - P018 684 809 759 48 20x20 LC3 - P018 720 845 795 50 21x21 LC3 - P018 756 881 831 52 22x22 LC3 - P018 792 917 867 54 23x23 LC3 - P018 828 953 903 56 24x24 LC3 - P018 864 989 939 25x25 58 LC3 - P018 900 1025 975 60 26x26 LC3 - P018 936 1061 1011 62 27x27 LC3 - P018 972 1097 1047 64 28x28 LC3 - P018 1008 1083 66 29x29 1133 LC3 - P018 1044 1169 1119 68 30x30 LC3 - P018 1080 1205 1155 70 31x31 LC3 - P018 1116 1241 1191 72 32x23 LC3 - P018 1152 1277 1227 74 33x33 LC3 - P018 1188 1313 1263 76 34x34 LC3 - P018 1224 1349 1299 78 35x35 LC3 - P018 1260 1385 1335 80 36x36 Ind

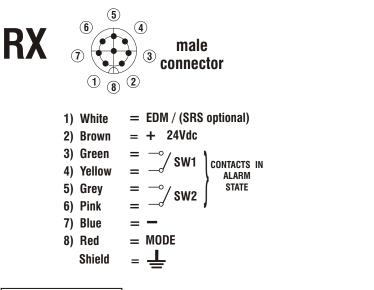
Contact AUX (Ausiliary) NC normally closed

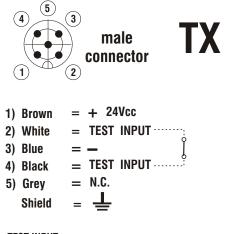
Via Pergolesi 30 - 20851 LISSONE (MB) - www.elindco.it

The manufacturer reserves the right to modify the products and the details of this TECHNICAL SHEET at any time without prior notification EL.IND.CO. It is not responsible for any improper of its products.

TECHNICAL FEATURES	LC3 - P018			
Safety Category	TYPE 3 - SIL 2 SILCL2 PL d / TYPE 4* - SIL 3* SILCL3 PL e			
Power Supply	24Vdc ± 10%			
Absorption TX unit	80 mA max			
Absorption RX unit	70 mA max			
Output	2 switches SW1 - SW2 (ON/OFF) free from potential 0,3 Acc @ 24Vdc/ac			
Output Protection	Short circuit and overcharge through self restoring fuses. After an overcharge or shortcircuit it is necessary to power off and wait some seconds before the normal working restart			
LED Signallings	TX Unit - Yellow Led = Power Supply			
	<b>RX</b> Unit			
	Note : for more insight into the light signals see Chapter INSTALLATION - WIRING - DIAGNOSTICS of INSTRUCTION MANUAL			
Housing	Polished aluminium RAL1021			
Housing Section	22 x 36 mm			
Protection Degree	IP54 (opzional IP67 - IP69K)			
Working Temperature	0 / +55 °C			
PFHd	$10^{-8}$ until to $< 10^{-7}$			
RX Connection	Fully shielded cable PUR/PP - lenght 10 meters pre-wires with connector female straight M12 8 poles (non included in the supply)			
TX Connection	Fully shielded cable PUR/PP - lenght 10 meters pre-wires with connector female straight M12 5 poles (non included in the supply)			
Fixing	SMO - orientable support brackets (standard version) SEA - antivibrating elastic supports (optional)			

# PIN OUT CONNECTOR M12





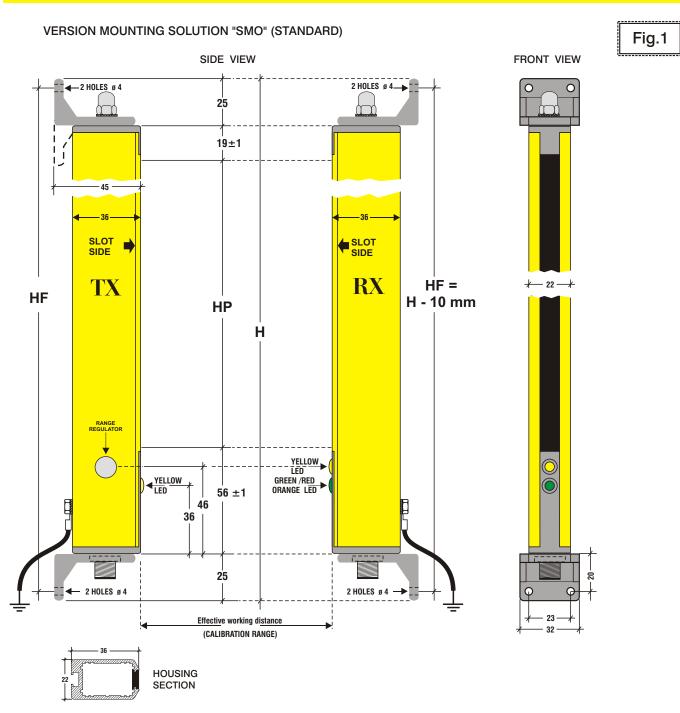
 $\begin{array}{l} \textbf{TEST INPUT} = \text{Opening contact TEST INPUT (PIN2/4) is simulated} \\ \text{the interruption of the curtain and testing the correct opening} \\ \text{of the outputs SW1 - SW2 of the receiving unit} \end{array}$ 



Via Pergolesi 30 - 20851 LISSONE (MB) - www.elindco.it

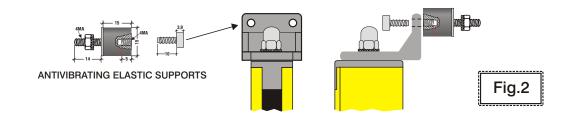
MARCH 2016

The manufacturer reserves the right to modify the products and the details of this TECHNICAL SHEET at any time without prior notification EL.IND.CO. It is not responsible for any improper of its products.



# KIT - 8A (accessory)

Separately you can purchase KIT - 8A (see ACCESSORIES section) consists of a box of N° 8 antivibrating elastic supports, inclusive of the respective screws, to apply to SMO brackets (upper/lower) as shown in Fig.2.





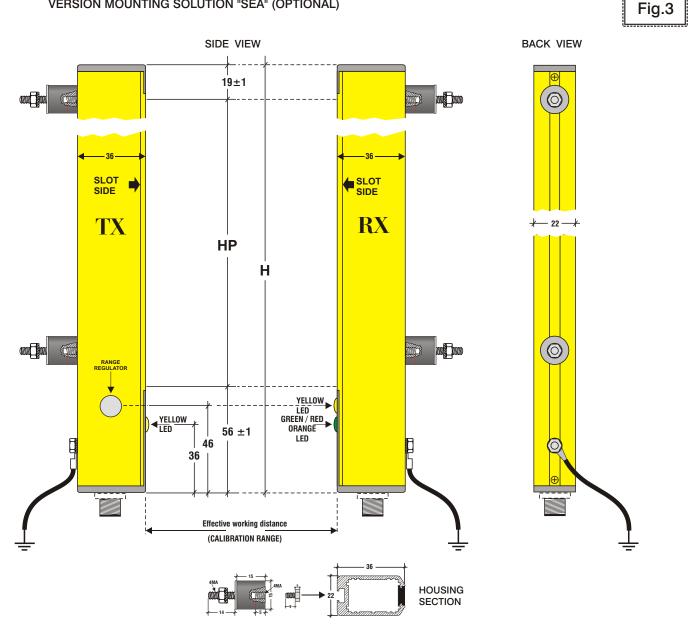
Via Pergolesi 30 - 20851 LISSONE (MB) - www.elindco.it

MARCH 2016

LC3 - P018

The manufacturer reserves the right to modify the products and the details of this TECHNICAL SHEET at any time without prior notification EL.IND.CO. It is not responsible for any improper of its products.

## VERSION MOUNTING SOLUTION "SEA" (OPTIONAL)



#### Note :

With the SEA fixing solution, a number of anti-vibration elastic supports proportional to the total height H, are inserted at the factory in the rear rail of the light curtain, as shown in Fig.3.

The antivibrating elastic supports can slide freely in the rear guide so as to facilitate the final mounting at the desired points.

This solution allows to reduce the total dimensions while maintaining the ability to meet the mechanical vibrations.

Additional antivibrating elastic supports can be requested by the customer when ordering.



Via Pergolesi 30 - 20851 LISSONE (MB) - www.elindco.it

MARCH 2016

LC3 - P018

# HOW TO ORDER

#### **OPTIONS**

SRS	Manual Restart
SEA	Antivibrating elastic supports (see Fig.3)
CB60 IP67	IP67 protection in transparent cylindric
CB60 IP69K	IP69K protection in transparent cylindric

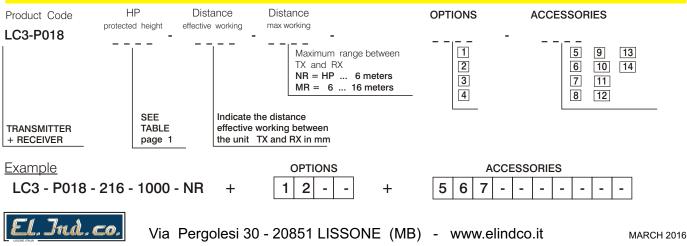
# ACCESSORIES

COD 5	Fully shielded cable PUR/PP - lenght 10 meters pre-wires with connector female straight M12 5 poles (non included in the supply)				
COD 8	Fully shielded cable PUR/PP - lenght 10 meters pre-wires with connector female straight M12 8 poles (non included in the supply) )				
BOX 2/4 (*)	External control unit for TYPE 4 upgrading				
BOX - MUT	External control unit for neutralization MUTING				
SPV100	Mirror column for enclosures (depending on the HP protected of the light curtain, check on the respective technical sheet SPV100 the HU of the mirror)				
SPV100 PLUS	Mirror column UNBREAKABLE for enclosures (depending on the HP protected of the light curtain, check on the respective technical sheet SPV100PLUS the HU of the mirror)				
вто	Orientable Ground Base in INOX 135x150mm to use with SPV100 - SPV100 PLUS				
COLV	Triangular column to allocate the light curtain for construction enclosures				
COLV + BTO	Triangular column to V + Orientable Ground Base in INOX 135x150mm to use with SPV100 - SPV100 PLUS				
KIT - 8A	Kit of N°. 8 antivibrating elastic supports including the respective screws to be applied to SMO brackets (upper / lower) as shown in Fig.2				

#### HOW TO ORDER THE OPTIONS and THE ACCESSORIES

SRS	1		COD 5	5
SEA	2		COD 8	6
CB60 IP67	3		BOX 2/4	7
CB60 IP69K	4		BOX MUT	8
		-	SPV100	9
INSERT NUMBER CORRESPONDING IN ORDER			SPV100 PLUS	10
			BTO	11
			COLV	12
LIGHT CURTA	IN		COLV + BTO	13
			KIT - 8A	14

#### HOW TO ORDER THE LIGHT CURTAIN



The manufacturer reserves the right to modify the products and the details of this TECHNICAL SHEET at any time without prior notification EL.IND.CO. It is not responsible for any improper of its products.